

# 22-23 Climate Survey for Campus-based Staff

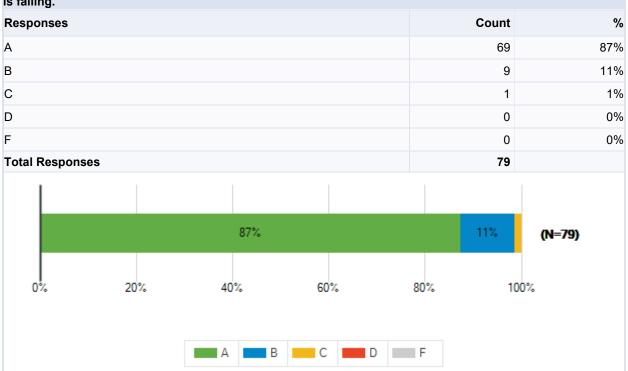
**Survey Results** 

### **Adolphus Elementary**

Lamar Consolidated ISD February 1 - 22, 2023



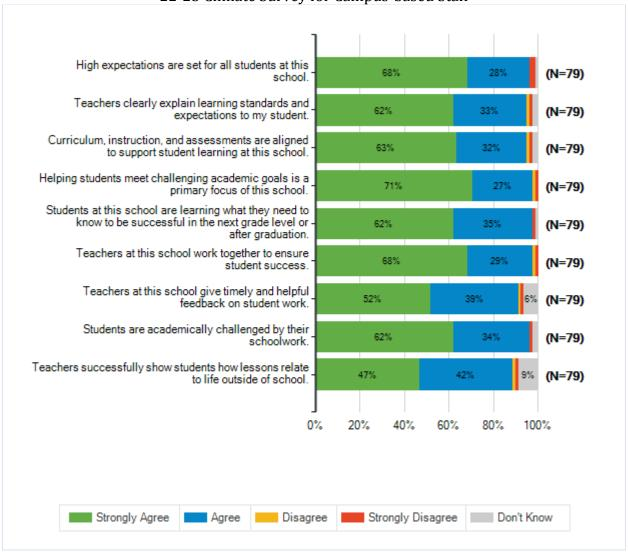
Students receive grades of A, B, C, D or F to report the quality of their work. What grade would you give the overall quality of the education at your school? On this scale, A represents outstanding, C is average and F is failing.



### How strongly do you agree or disagree with each of the following statements?

Below are statements about the quality of education your students receive at this school. As you respond, please think about your experiences this school year.

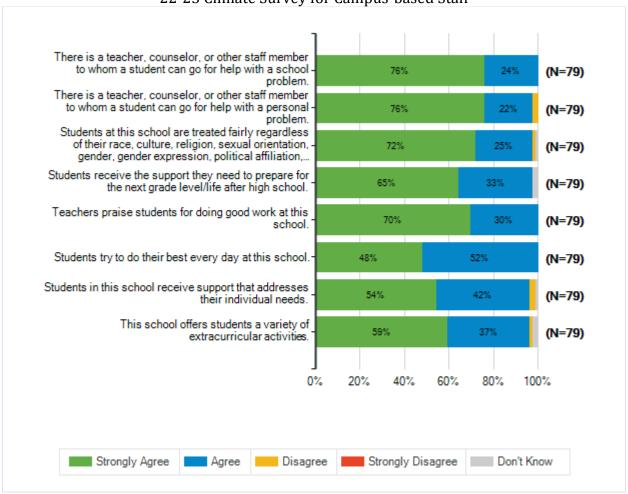
		Strongly Agree	Agree	Disagree	Strongly Disagree	Don't Know	Total Responses
	High expectations are set for	54	22	0	2	1	
(a)	High expectations are set for all students at this school.	68%	28%	0%	3%	1%	79
	Teachers clearly explain	49	26	1	1	2	
(b)	learning standards and expectations to my student.	62%	33%	1%	1%	3%	79
	Curriculum, instruction, and assessments are aligned to	50	25	1	1	2	
(c)	support student learning at this school.	63%	32%	1%	1%	3%	79
	Helping students meet	56	21	1	1	0	
(d)	challenging academic goals is a primary focus of this school.	71%	27%	1%	1%	0%	79
	Students at this school are learning what they need to	49	28	0	1	1	
(e)	know to be successful in the next grade level or after graduation.	62%	35%	0%	1%	1%	79
	Teachers at this school work	54	23	1	1	0	
(f)	together to ensure student success.	68%	29%	1%	1%	0%	79
	Teachers at this school give	41	31	1	1	5	
(g)	timely and helpful feedback on student work.	52%	39%	1%	1%	6%	79
	Students are academically	49	27	0	1	2	
(h)	challenged by their schoolwork.	62%	34%	0%	1%	3%	79
	Teachers successfully show	37	33	1	1	7	
(i)	students how lessons relate to life outside of school.	47%	42%	1%	1%	9%	79



### How strongly do you agree or disagree with each of the following statements?

Below are statements about the support students receive at school. As you respond, please think about your experiences this school year.

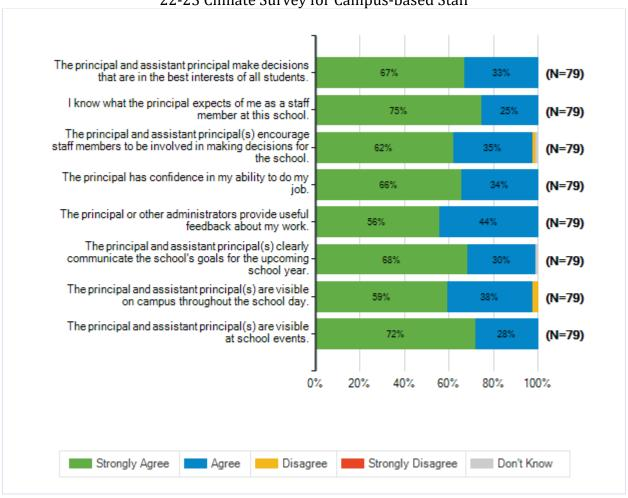
	Ctropaly					
	Strongly Agree	Agree	Disagree	Strongly Disagree	Don't Know	Total Responses
or other staff member to	60	19	0	0	0	
whom a student can go for help with a school problem.	76%	24%	0%	0%	0%	79
	60	17	2	0	0	
whom a student can go for help with a personal problem.	76%	22%	3%	0%	0%	79
Students at this school are treated fairly regardless of their race, culture, religion,	57	20	1	0	1	
sexual orientation, gender, gender expression, political affiliation, physical appearance or ability.	72%	25%	1%	0%	1%	79
Students receive the support they need to prepare for the	51	26	0	0	2	
	65%	33%	0%	0%	3%	79
Teachers praise students for	55	24	0	0	0	
doing good work at this school.	70%	30%	0%	0%	0%	79
Students try to do their hest	38	41	0	0	0	
every day at this school.	48%	52%	0%	0%	0%	79
Students in this school	43	33	2	0	1	
addresses their individual needs.	54%	42%	3%	0%	1%	79
This school offers students a	47	29	1	0	2	
variety of extracurricular activities.	59%	37%	1%	0%	3%	79
CALL CALL CALL CALL CALL CALL CALL CALL	or other staff member to whom a student can go for help with a school problem.  There is a teacher, counselor, or other staff member to whom a student can go for help with a personal problem.  Students at this school are reated fairly regardless of heir race, culture, religion, sexual orientation, gender, gender expression, political affiliation, physical appearance or ability.  Students receive the support hey need to prepare for the next grade level/life after high school.  Teachers praise students for doing good work at this school.  Students try to do their best every day at this school.  Students in this school ecceive support that addresses their individual needs.  This school offers students a variety of extracurricular	There is a teacher, counselor, or other staff member to whom a student can go for nelp with a school problem.  There is a teacher, counselor, or other staff member to whom a student can go for other staff member to whom a student can go for nelp with a personal problem.  Students at this school are reated fairly regardless of heir race, culture, religion, sexual orientation, gender, gender expression, political affiliation, physical appearance or ability.  Students receive the support hey need to prepare for the next grade level/life after high school.  Teachers praise students for doing good work at this school.  Students try to do their best every day at this school.  Students in this school ecceive support that addresses their individual needs.  This school offers students a variety of extracurricular	There is a teacher, counselor, or other staff member to whom a student can go for help with a school problem.  There is a teacher, counselor, or other staff member to whom a student can go for help with a personal problem.  Students at this school are reated fairly regardless of heir race, culture, religion, sexual orientation, gender, gender expression, political appearance or ability.  Students receive the support hey need to prepare for the exet grade level/life after high school.  Teachers praise students for doing good work at this school.  Students try to do their best every day at this school.  Students in this school ecceive support that addresses their individual needs.  This school offers students a variety of extracurricular  50  19  76%  24%  60  17  76%  22%  57  20  72%  25%  51  26  65%  33%  51  24  70%  30%  30%  341  48%  52%  43  33  441  48%  52%  47  29  59%  37%	There is a teacher, counselor, or other staff member to whom a student can go for nelp with a school problem.  There is a teacher, counselor, or other staff member to whom a student can go for nelp with a personal problem.  Students at this school are reated fairly regardless of heir race, culture, religion, sexual orientation, gender, gender expression, political affiliation, physical appearance or ability.  Students receive the support hey need to prepare for the next grade level/life after high school.  Teachers praise students for doing good work at this school.  Students try to do their best every day at this school.  Students in this school eceive support that addresses their individual needs.  This school offers students a variety of extracurricular  19  19  10  176%  24%  0%  17  20  1  17  20  1  196  57  20  1  196  57  20  1  196  57  20  1  196  65%  33%  0%  196  65%  33%  0%  196  65%  33%  0%  196  197  29  196  197  196  197  198  198  198  198  198  198  198	There is a teacher, counselor, or other staff member to over the school of the preparation of the staff or other sta	There is a teacher, counselor, or other staff member to or other staff

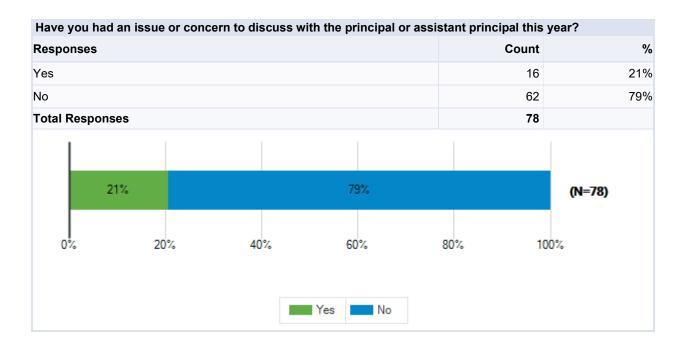


### How strongly do you agree or disagree with each of the following statements?

Below are statements related to your school's leadership. As you respond, please think about your experiences this school year.

		Strongly Agree	Agree	Disagree	Strongly Disagree	Don't Know	Total Responses
	The principal and assistant principal make decisions that	53	26	0	0	0	
(a)	are in the best interests of all students.	67%	33%	0%	0%	0%	79
	I know what the principal	59	20	0	0	0	
(b)	expects of me as a staff member at this school.	75%	25%	0%	0%	0%	79
	The principal and assistant principal(s) encourage staff	49	28	1	0	1	
(c)	members to be involved in making decisions for the school.	62%	35%	1%	0%	1%	79
	The principal has confidence	52	27	0	0	0	
(d)	in my ability to do my job.	66%	34%	0%	0%	0%	79
	The principal or other	44	35	0	0	0	
(e)	administrators provide useful feedback about my work.	56%	44%	0%	0%	0%	79
	The principal and assistant principal(s) clearly	54	24	0	0	1	
(f)	communicate the school's goals for the upcoming school year.	68%	30%	0%	0%	1%	79
	The principal and assistant principal(s) are visible on	47	30	2	0	0	
(g)	campus throughout the school day.	59%	38%	3%	0%	0%	79
	The principal and assistant	57	22	0	0	0	
(h)	principal(s) are visible at school events.	72%	28%	0%	0%	0%	79

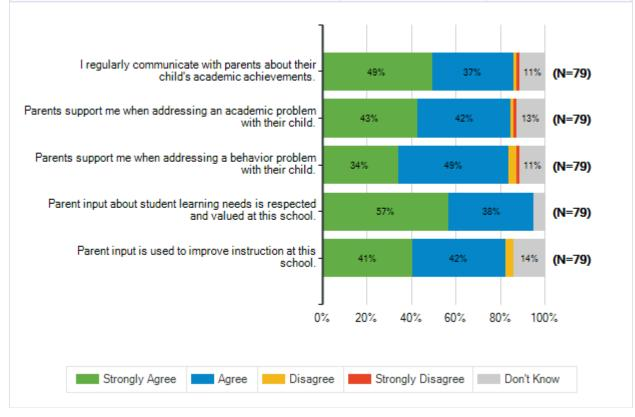




		Strongly Agree	Agree	Disagree	Strongly Disagree	Don't Know	Total Response
	h	14	2	0	0	0	
a)	he or she was available to talk to you.	88%	13%	0%	0%	0%	16
	he or she was courteous	13	2	0	0	0	
b)	and listened to your concerns.	87%	13%	0%	0%	0%	15
	he or she responded to	12	3	0	0	0	
၁)	your concerns in a professional manner.	80%	20%	0%	0%	0%	15
	he or the reached value	10	5	0	0	0	
d)	he or she resolved your concerns.	67%	33%	0%	0%	0%	15
	he or she was court				87%		(N=16) (N=15)
	he or she respon		concerns in a conal manner.		80%	20%	(N=15)
	he or sh	e resolved yo	our concerns	67%		33%	(N=15)
			0%	20%	40% 60%	80% 100%	,
			0%	20% 4	40% 60%	80% 100%	

# How strongly do you agree or disagree with each of the following statements? Below are statements related to family engagement. As you respond, please think about your experiences this school year.

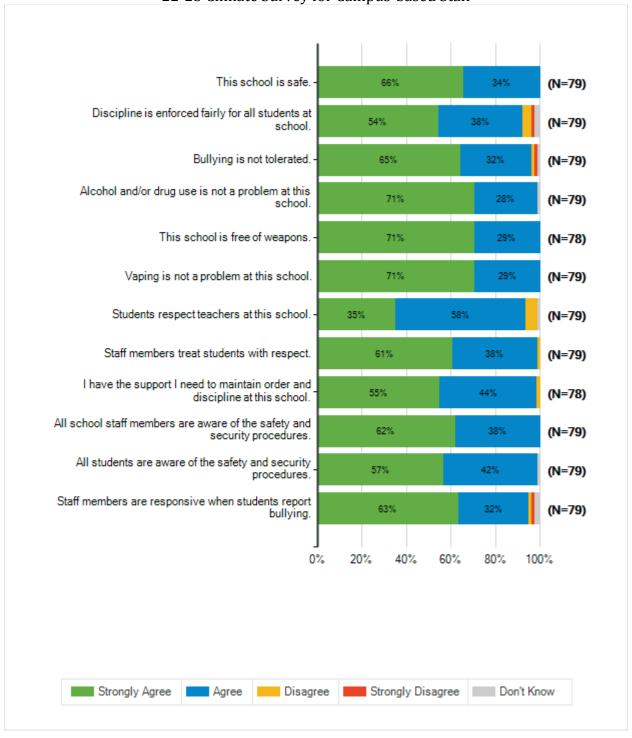
		Strongly Agree	Agree	Disagree	Strongly Disagree	Don't Know	Total Responses
	I regularly communicate with	39	29	1	1	9	
(a)	parents about their child's academic achievements.	49%	37%	1%	1%	11%	79
	Parents support me when	34	33	1	1	10	
(b)	addressing an academic problem with their child.	43%	42%	1%	1%	13%	79
	Parents support me when	27	39	3	1	9	
(c)	addressing a behavior problem with their child.	34%	49%	4%	1%	11%	79
	Parent input about student	45	30	0	0	4	
(d)	learning needs is respected and valued at this school.	57%	38%	0%	0%	5%	79
	Parent input is used to	32	33	3	0	11	
(e)	improve instruction at this school.	41%	42%	4%	0%	14%	79



### How strongly do you agree or disagree with each of the following statements?

Below are statements related to safety and behavior. As you respond, please think about your experiences this school year.

this	s school year.						
		Strongly Agree	Agree	Disagree	Strongly Disagree	Don't Know	Total Responses
		52	27	0	0	0	
(a)	This school is safe.	66%	34%	0%	0%	0%	79
	Discipline is enforced fairly for	43	30	3	1	2	
(b)	all students at school.	54%	38%	4%	1%	3%	79
		51	25	1	1	1	
(c)	Bullying is not tolerated.	65%	32%	1%	1%	1%	79
	Alcohol and/or drug use is not	56	22	0	0	1	
(d)	Alcohol and/or drug use is not a problem at this school.	71%	28%	0%	0%	1%	79
	This school is free of	55	23	0	0	0	
(e)	weapons.	71%	29%	0%	0%	0%	78
	Vaping is not a problem at	56	23	0	0	0	
(f)	this school.	71%	29%	0%	0%	0%	79
	Students respect teachers at	28	46	4	0	1	
(g)	this school.	35%	58%	5%	0%	1%	79
	Staff members treat students	48	30	1	0	0	
(h)	Staff members treat students with respect.	61%	38%	1%	0%	0%	79
	I have the support I need to	43	34	1	0	0	
(i)	maintain order and discipline at this school.	55%	44%	1%	0%	0%	78
	All school staff members are	49	30	0	0	0	
(j)	aware of the safety and security procedures.	62%	38%	0%	0%	0%	79
	All students are aware of the	45	33	0	0	1	
(k)	safety and security procedures.	57%	42%	0%	0%	1%	79
	Staff members are	50	25	1	1	2	
(I)	responsive when students report bullying.	63%	32%	1%	1%	3%	79



### How strongly do you agree or disagree with each of the following statements? Below are statements about how your school operates. As you respond, please think about your experiences this school year. **Strongly** Strongly Total **Agree** Disagree **Don't Know** Disagree **Agree** Responses 36 38 0 4 (a) My instructional materials are in good condition. 79 46% 48% 1% 0% 5% 3 I have the materials I need — 34 34 8 0 (b) such as textbooks, computers 79 and visual aids — to 43% 10% 0% 4% 43% effectively teach my classes. 45 31 3 0 0 (c) My school is kept clean. 79 57% 0% 39% 4% 0% This school is well-48 29 0 0 maintained, with working air (d) conditioning and heat, 79 37% 3% 0% 0% 61% adequate lighting, and wellkept grounds. My instructional materials are in good condition. -46% 48% (N=79)I have the materials I need - such as textbooks. computers and visual aids - to effectively teach my 43% (N=79)My school is kept clean. -57% (N=79)This school is well-maintained, with working air conditioning and heat, adequate lighting, and-61% (N=79)well-kept grounds. 0% 20% 40% 60% 80% 100% Agree Strongly Agree Disagree Strongly Disagree Don't Know

### How strongly do you agree or disagree with each of the following statements? Below are statements related to faculty relations and support. As you respond, please think about your experiences this school year. **Strongly** Strongly Total Agree Disagree **Don't Know** Disagree **Agree** Responses 51 25 0 1 Collaboration is encouraged (a) among teachers and staff at 78 65% 32% 1% 0% 1% this school. I feel respected and 49 29 0 0 0 (b) supported by the principal 78 and other administrators at 63% 37% 0% 0% 0% this school. 44 32 1 1 0 I feel respected and (c) supported by other teachers 78 56% 0% 41% 1% 1% at this school. 44 32 0 0 (d) I enjoy working at this school. $\frac{}{57\%}$ 77 42% 0% 0% 1% Collaboration is encouraged among teachers and staff 65% (N=78) at this school. I feel respected and supported by the principal and 63% (N=78)other administrators at this school. I feel respected and supported by other teachers at 56% (N=78)this school. I enjoy working at this school. 57% (N=77)

0%

Disagree

20%

40%

Strongly Disagree

60%

80%

Don't Know

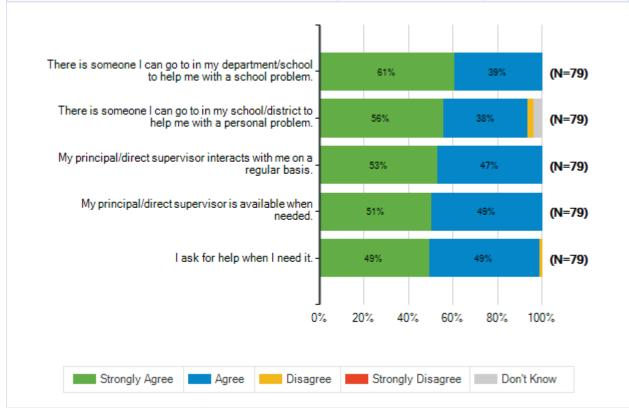
100%

Strongly Agree

Agree

# How strongly do you agree or disagree with each of the following statements? Below are additional statements about staff support. As you respond, please think about your experiences this school year.

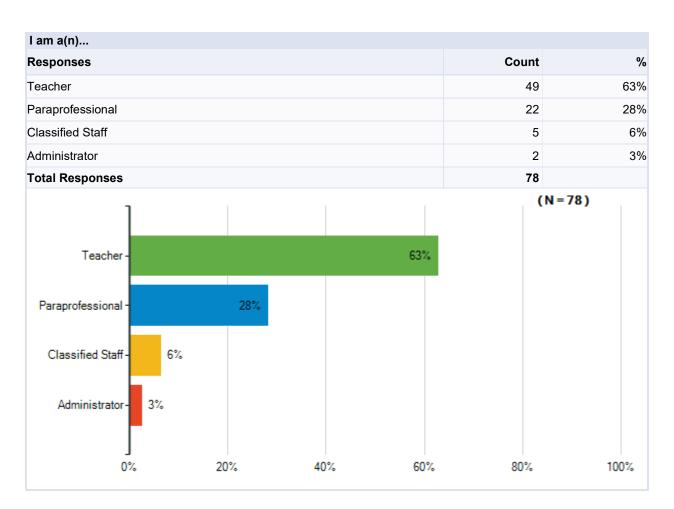
		Strongly Agree	Agree	Disagree	Strongly Disagree	Don't Know	Total Responses
	There is someone I can go to in my department/school to	48	31	0	0	0	
(a)	help me with a school problem.	61%	39%	0%	0%	0%	79
	There is someone I can go to	44	30	2	0	3	
(b)	in my school/district to help me with a personal problem.	56%	38%	3%	0%	4%	79
	My principal/direct supervisor	42	37	0	0	0	
(c)	interacts with me on a regular basis.	53%	47%	0%	0%	0%	79
	My principal/direct supervisor	40	39	0	0	0	
(d)	My principal/direct supervisor is available when needed.	51%	49%	0%	0%	0%	79
		39	39	1	0	0	
(e)	I ask for help when I need it.	49%	49%	1%	0%	0%	79



### How strongly do you agree or disagree with each of the following statements? Below are additional statements about the professional development you have received throughout your time with Lamar CISD. **Strongly** Strongly Total **Agree** Disagree **Don't Know** Disagree **Agree** Responses 35 36 5 3 0 LCISD offers quality (a) professional development 79 44% 46% 6% 0% 4% opportunities. I have been provided with professional development 35 39 2 1 2 (b) opportunities and/or training to meet the current 79 44% 49% 3% 1% 3% requirements and expectations of my job. 0 2 40 36 1 I feel prepared to meet the 79 needs of my students. 51% 1% 0% 46% 3% 2 35 38 0 I am provided resources to (d) meet the needs of my 79 44% 48% 5% 0% 3% students. LCISD offers quality professional development 44% (N=79)opportunities. I have been provided with professional development opportunities and/or training to meet the current -44% 49% (N=79)requirements and expectations of my job. I feel prepared to meet the needs of my students. -51% 46% (N=79) I am provided resources to meet the needs of my 44% 48% (N=79)students. 0% 20% 40% 60% 80% 100% Strongly Agree Disagree Strongly Disagree Don't Know Agree

### **Overall Perceptions of Equity** Thinking about Lamar CISD, how strongly do you agree or disagree with each of the following statements? **Strongly** Strongly **Total** Agree Disagree **Don't Know** Agree Disagree Responses 44 31 0 3 1 All students have equitable (a) access and opportunity to 79 56% 0% 39% 1% 4% succeed. 34 27 5 0 13 The district distributes (b) resources equitably to all 79 43% 34% 6% 0% 16% schools in the district. The district equitably 40 33 2 0 4 represents students and (c) families of diverse 79 51% 42% 3% 0% 5% backgrounds. 39 35 2 0 3 (d) The district treats students equitably. 79 49% 44% 3% 0% 4% 2 6 34 36 1 Curriculum materials are 79 culturally diverse. 43% 46% 3% 1% 8% All students have equitable access and opportunity to 56% 39% (N=79)succeed. The district distributes resources equitably to all 43% (N=79)schools in the district. The district equitably represents students and 51% 42% (N=79)families of diverse backgrounds. The district treats students equitably. -49% 44% (N=79)Curriculum materials are culturally diverse. -43% 46% (N=79)0% 20% 40% 60% 80% 100% Strongly Agree Agree Disagree Strongly Disagree

### **Culture and Climate** Thinking about your school, how strongly do you agree or disagree with each of the following statements? Strongly Strongly Total Agree Disagree **Don't Know** Agree Disagree Responses School leaders and staff at 51 27 0 0 1 my student's school are welcoming to families of all 79 0% 34% 65% 0% 1% cultures. School leaders and staff at 26 0 51 1 1 my student's school are 79 welcoming to families of all 65% 33% 1% 0% 1% economic backgrounds. School leaders and staff at 51 26 1 0 1 my student's school are welcoming to families of all 79 65% 33% 1% 0% 1% races/ethnicities. School leaders and staff at 51 27 0 0 1 my student's school are welcoming to families of all 79 65% 34% 0% 0% 1% religions. School leaders and staff at 50 28 0 0 1 my student's school are (e) welcoming to families who 79 63% 35% 0% 0% 1% speak languages other than English. School leaders and staff at my student's school are 65% 34% (N=79)welcoming to families of all cultures. School leaders and staff at my student's school are 65% (N=79)welcoming to families of all economic backgrounds. School leaders and staff at my student's school are 65% (N=79)welcoming to families of all races/ethnicities. School leaders and staff at my student's school are 65% 34% (N=79)welcoming to families of all religions. School leaders and staff at my student's school are welcoming to families who speak languages other than -63% 35% (N=79)English. 0% 20% 40% 60% 80% 100% Strongly Agree Agree Disagree Strongly Disagree Don't Know

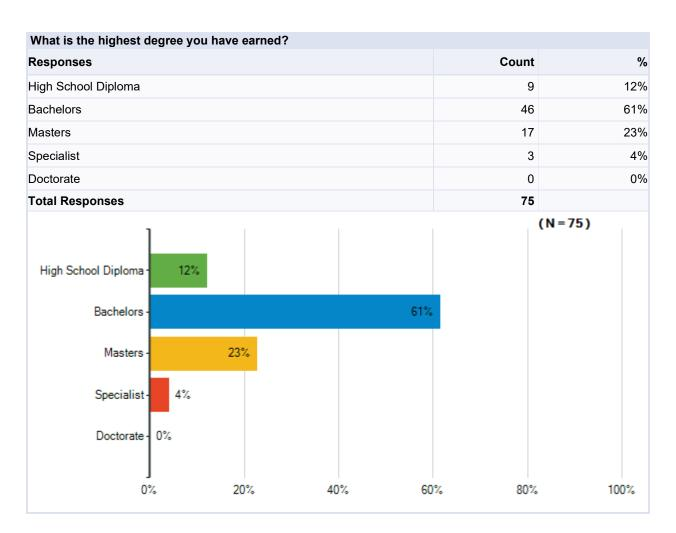


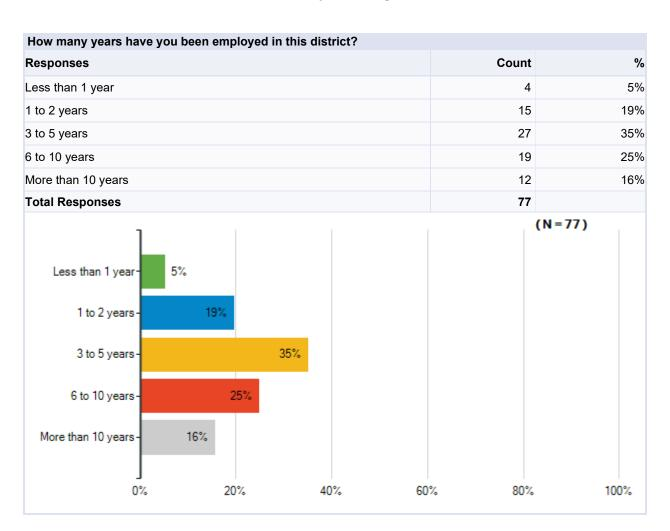
9 11 14 13 15 12	% 20% 24% 31% 29% 33%
11 14 13 15	24% 31% 29%
14 13 15	31% 29%
13 15	29%
15	
12	
	27%
12	27%
0	0%
0	0%
0	0%
0	0%
0	0%
0	0%
0	0%
45	070
86	
(N=	
	80%

**Note:** Multiple answers per participant possible. Percentages added may exceed 100 since a participant may select more than one answer for this question.

What subject areas do you teach?					
Responses				Count	9
Language Arts				29	63%
Mathematics				24	52%
Science				24	52%
Social Studies				28	61%
Foreign Languages				0	0%
Art, Music, Other Performing Arts				2	4%
Special Education				5	119
English Language Learners				4	9%
Physical Education				1	2%
Career/Vocational				0	0%
Not Applicable				0	0%
Other (Please specify)				1	2%
Total Unique Responses				46	
Total Responses				118	
1				( N = 4	6)
Language Arts -			63%		
Mathematics -		52%	_		
Science -		52%			
Social Studies			61%		
Foreign Languages - 0%					
Art, Music, Other Performing Arts - 4%					
Special Education - 11%					
English Language Learners - 9%					
Physical Education - 2%					
Career/Vocational - 0%					
Not Applicable - 0%					
Other (Please specify) - 2%					
0%	20%	40%	60%	00%	100%
U%	20%	40%	60%	80%	100%

**Note:** Multiple answers per participant possible. Percentages added may exceed 100 since a participant may select more than one answer for this question.





	Count	%
Asian	2	3%
Native Hawaiian or Pacific Islander	1	1%
Black or African American	7	9%
Multi-Racial	0	0%
Hispanic or Latino	11	15%
White	54	72%
American Indian and Alaska Native	0	0%
Total Responses	75	N=75)
Asian - 3%  Native Hawaiian or Pacific Islander - 1%  Black or African American - 9%  Multi-Racial - 0%  Hispanic or Latino - 15%  White -	72%	